

# ATHLETE'S GUIDE

5-6 April 2025



⊌ 🕑 🗞 O www.tritour.cat





# INDEX

(Click on any of the titles in the table of contents to go directly to the desired section)

| PRESENTATION           | 3  |
|------------------------|----|
| PROGRAM                | 4  |
| GENERAL MAP            | 5  |
| TRI EXPO               | 6  |
| CHECK IN               | 8  |
| SWIMMING CIRCUIT       | 10 |
| CYCLING CIRCUIT        | 11 |
| RUNNING CIRCUIT        | 15 |
| CHECK OUT              | 17 |
| CUT-OFF TIMES          | 18 |
| RELAY TEAMS            | 19 |
| PARTICIPANT SERVICES   | 20 |
| HEALTH RECOMMENDATIONS | 21 |







# PRESENTATION

The next **5 & 6 April 2025** will take place, in the town of Deltebre (Tarragona), the tenth edition of the **DELTEBRE TRIATHLON** with the following modalities:

| DATE               | HOUR  | DISTANCE | SWIMMING | CYCLING | RUNNING |
|--------------------|-------|----------|----------|---------|---------|
| Saturday 5th April | 09:00 | SHORT    | 950m     | 57 km   | 10 km   |
|                    | 09:00 | AQUABIKE | 950m     | 57 km   | -       |
|                    | 08:00 | HALF     | 1.900m   | 86 km   | 20 km   |
| Sunday 6th April   | 09:00 | OLYMPIC  | 1.500m   | 38 km   | 10 km   |
|                    | 09:40 | SPRINT   | 750m     | 20 km   | 5 km    |

This triathlon has as its nerve centre the town of Deltebre, which belongs to the province of Tarragona, in the Baix Ebre region and is the closest town to the mouth of the Ebro River.

The race is located in the area of the Lo Passador bridge and runs along the Ebro River, the beautiful and quite wide and completely flat roads of the area and finally along the bike path that runs parallel to the river to finish under the bridge Lo Passador. A very special and beautiful place that makes this race take place in an incomparable setting.







# PROGRAM

#### **FRIDAY APRIL 4**

| TIMETABLE     | ΑCTIVITY  | LOCATION           |
|---------------|---|--------------------|
| 17:00 - 20:00 | Delivery of bib numbers                                     | Lo Passador Bridge |
| 18:30         | Talk with Saleta Castro and Lidia Puyals                    | Lo Passador Bridge |
| 19:15         | Presentation Tritour - Attitude is a decision by Tito Pueyo | Lo Passador Bridge |
| 19:30         | Half, Short & Aquabike Briefing                             | Lo Passador Bridge |

#### **SATURDAY APRIL 5**

| TIMETABLE     | ΑCTIVITY  | LOCATION                   |
|---------------|---|----------------------------|
| 06:00 - 07:30 | Delivery of bib numbers                                     | Lo Passador Bridge         |
| 06:30 - 07:15 | Check-In Half   | Boxes (Lo Passador Bridge) |
| 07:15 - 08:00 | Check-In Short & Aquabike                                   | Boxes (Lo Passador Bridge) |
| 08:00         | Half Triathlon Start  |                            |
| 09:00         | Short & Aquabike Triathlon Start                            |                            |
| 12:30 - 14:30 | Check Out (Collection of the material)                      | Boxes (Pont Lo Passador)   |
| 13:00         | Prize-giving ceremony                                       | Lo Passador Bridge         |
| 16:00 - 19:00 | Delivery of bib numbers                                     | Lo Passador Bridge         |
| 17:00         | Social Run with Saleta Castro                               | Lo Passador Bridge         |
| 17:45         | Presentation Tritour - Attitude is a decision by Tito Pueyo | Lo Passador Bridge         |
| 18:00         | Sprint & Olympc Briefing                                    | Lo Passador Bridge         |

#### SUNDAY APRIL 6

| TIMETABLE     | ACTIVITY  | LOCATION                   |
|---------------|---|----------------------------|
| 07:00 - 08:30 | Delivery of bib numbers                                     | Lo Passador Bridge         |
| 07:30 - 08:15 | Check-In Olympic  | Boxes (Lo Passador Bridge) |
| 08:15 - 09:00 | Check-In Sprint   | Boxes (Lo Passador Bridge) |
| 09:00         | Olympic Triathlon Start (Federated male athletes)           |                            |
| 09:03         | Olympic Triathlon Start (Federated female athletes)         |                            |
| 09:06         | Olympic Triathlon Start (Non federated athletes and relays) |                            |
| 09:40         | Sprint Triathlon Start (Federated athletes)                 |                            |
| 09:43         | Sprint Triathlon Start (Non federated athletes and relays)  |                            |
| 11:30 - 13:30 | Check Out (Collection of the material)                      | Boxes (Lo Passador Bridge) |
| 12:00         | Prize-giving ceremony                                       | Lo Passador Bridge         |







# **GENERAL MAP**

Swimming circuit

- Cycling circuit
- Short & Half running circuit
- Short, Half, Sprint & Olympic running circuit







#DavimaMobilityPartner 🟹







### TRI EXPO

#### WHAT IS IT?

It is the place where you will be able to pick up all your material to participate in the race, as well as the gifts of the race. It is also the space where you will find different stands of the main brands linked to the world of triathlon and endurance sports.

In addition, you will find the official Wefeel & TriTour Store with merchandising of the event. The entrance is free and open to participants, companions and any lover of the sport.

#### WHAT DO YOU NEED TO PICK UP YOUR BIB?

In order to pick up the material you must show your ID card and if you want to pick up the material of another participant you must present an authorization or the image of the ID card through the phone.

All members of a federation must present their accreditation at the time of picking up their race bib. Otherwise, the day insurance will have to be purchased.

#### MATERIAL THAT WILL BE GIVEN TO YOU

- Bib (the Relay teams will have a bib for each member).
- Sticker sheet (one sticker for the bike, 2 stickers for the helmet and one for the backpack of the cloackroom).
- Swim cap (the colour will depend on your start).
- Chip, to be returned at the end of the race (IT IS COMPULSORY).
- Safety pins in case you need them.

#### LOCATION

Lo Passador Bridge, Deltebre

#### TIMETABLE

- Friday 4th April 2025, from 17:00 to 20:00
- Saturday 5th April 2025, from 06:00 to 07:30 and from 16:00 to 19:00
- Sunday 6th April 2025, from 07:00 to 08:30







# CHECK IN

#### WHAT IS IT?

It is the access to the transition area – box of the participant with the material that you will exclusively use during the race.

#### TIMETABLE

| SATURDAY      |               |               | SUI           | SUNDAY        |  |
|---------------|---------------|---------------|---------------|---------------|--|
| HALF          | SHORT         | AQUABIKE      | OLYMPIC       | SPRINT        |  |
| 06:30 - 07:15 | 06:30 - 08:00 | 06:30 - 08:00 | 07:30 - 08:15 | 07:30 - 09:00 |  |

**IMPORTANT**: check the specific schedules of your modality. 10' before the start of the race and until the last participant in that modality finishes the cycling section, access to the transition area will not be possible.

#### LOCATION

Lo Passador Bridge, Deltebre

#### MATERIAL TO DO THE CHECK IN

- Chip, placed on the ankle.
- Bib with a dorsal ribbon or safety pins. Visible to check in.
- Swim cap, visible to check in.
- Bicycle with the sticker on the seat post. For the Sprint and Olympic modality it is forbiden to use handlebars.
- Bike helmet with the sticker in place (on the front and left side).
- Clothing and footwear (only that which you will use during the race).
- Neoprene (we will inform you on the day of the race if it can be used).

**IMPORTANT:** the box area can only be accessed with the equipment that you will be using during the competition. The rest of the material must be left in the cloakroom in a backpack and with the sticker that has been given to you. The cloakroom is located at the swim start, in a truck. The collection of the material will be at the Tri Expo once the race is over. For those participants of the relay modality, we recommend leaving the material directly at the Tri Expo, and not in the truck at the start, as the collection of material will be once the race is over.

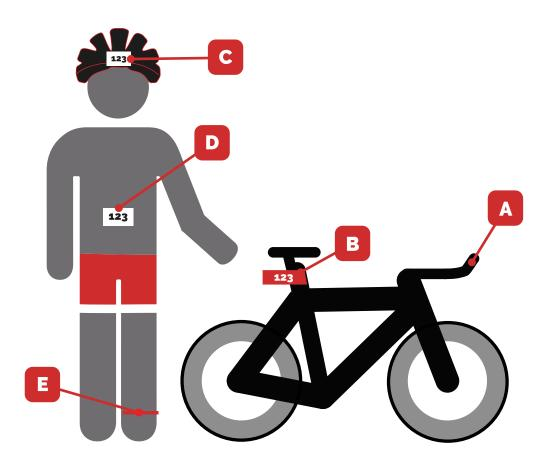




# CHECK IN

#### HOW TO PLACE THE MATERIAL

- A. For the Sprint & Olympic distances it is forbidden to use bikes with aerobars.
- B. The adhesive bib of the bike must be attached to the seat post.
- C. The adhesive bib on the helmet must be stuck on the front and left side of the helmet.
- D. Bib number:
  - It is allowed to swim with the bib, if the neoprene is used.
  - On the bike you must wear it on the back (compulsory).
  - In the running section on the front (compulsory).
- E. The chip must be placed on the ankle during the whole race.









# SWIMMING CIRCUIT

#### ASPECTS TO TAKE INTO ACCOUNT

- You swim with the current.
- The cloakroom is located at the starting point of the swim and will be an organiser's truck. For the relay teams, we recommend that you leave your backpack directly at the Tri Expo cloakroom.
- Please go to the start point of the swim segment in time. To get there, walk along the bike path parallel to the river until you find your start.





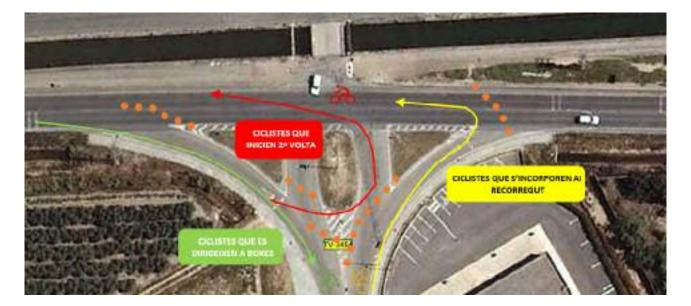






#### **CYCLING SEGMENT - SPRINT & OLYMPIC**

- MTB use is allowed, but it is forbidden to wear grips or extensions on the handlebars
- It is allowed to ride behind other riders (drafting allowed between riders of different sexes).
- You must always ride on the right side of the road to facilitate overtaking.
- The mounting and dismounting point of the bike will be marked with a line on the ground. A judge with a flag and a whistle will indicate you when you can get on or off the bike.
- There will be no provisioning points during the cycling segment for safety reasons. It is recommended to carry a bottle of water or isotonic drink for hydration.
- Be very careful at the entry point to the circuit and at the start of the laps. Below, we show you the image of this point:



- The yellow line indicates the route to be taken by the participants to start the cycling route.
- The red line is the route to be followed by the participants who have to start a new lap of the cycling segment.
- The green line is the route to be followed by the participants who have already completed all the laps of the cycling segment and have to enter the transition area to start their running segment.
- The orange circles indicate the line of cones that delimits and separates each of the lanes.
- There will also be visible signs indicating the bifurcation and lane separation.







#### **CYCLING CIRCUIT – SPRINT & OLYMPIC**

**START** – Esplanade next to the 'Lo passador' bridge (Deltebre) – Av. Girona – Turn left to PK 12 of the TV-3454 route (to Amposta) – Continue along TV-3454 road – Return point (PK 2,7 of the TV-3454 road) – TV-3454 (to Riumar) – Turn right to PK 12 of the TV-3454 route (at this crossroads of the TV-3454 with Girona street the participants of the Olympic distance on the 1st lap make a 180° turn to return along the TV-3454 towards Amposta and those of the Sprint take Av. Girona towards the bridge) – Av. Girona – Parque de bicicletas – **FINISH**.



SPRINT: 1 lap of 20 km OLYMPIC: 2 laps of 20 km








#### **CYCLING SEGMENT - HALF, SHORT & AQUABIKE**

- The use of mountain bikes is forbidden.
- It is allowed to participate with triathlon bicycles and to wear handlebar bars.
- It is not permitted to ride on the wheel of other participants (drafting).
- Always ride on the right side of the road to facilitate overtaking.
- The mounting and dismounting point of the bike will be marked with a line on the ground and judges with a flag and whistle will indicate when you can get on or off the bike.
- There will be a refreshment point at km. 16, 44 and 72. It is recommended to carry a water bottle or isotonic drink for hydration.
- Be very careful at the point of incorporation to the circuit and the start of the laps. Below, we show you the image of the point:



- The red line is the route to be followed by the participants who have to start a new lap of the cycling segment.
- The green line is the route to be followed by the participants who have already completed all the laps of the cycling segment and have to enter the transition area to start their running segment.
- The orange circles indicate the line of cones that delimits and separates each of the lanes.
- There will also be visible signs indicating the bifurcation and lane separation





### Junts som l'equip guanyador.



# 

### Proteïna per als "esportistes de la vida"

Troba'ls a: ametllerorigen.com





#### **CYCLING SEGMENT – HALF, SHORT & AQUABIKE**

**START –** Esplanade next to the "Lo passador" bridge (Deltebre) – Av. Girona – Turn right to PK 12 TV-3454 route (to Riumar) – Follow TV-3454 route – Return point (PK 13 of the TV-3454 route) – TV-3454 (to Amposta) – Turn right to PK 8,3 of the TV-3454 route – TV3454a (To Aldea) – Lligallo de Victòria path – Return point to the PK 4,5 T-340 route – Lligallo de Victòria Path (to Jesús i Maria) - TV-3454a - Turn right to the PK 8,3 TV-3454 road – TV-3454 (to Amposta) - Return point PK 1 of the TV-3454 route – TV-3454 (to Riumar) – Turn right to the PK 12 TV-3454 route – Av. Girona – Intersection Av. Girona with Jaume I el Conqueridor street (Roundabout) – **FINISH** 



SHORT: 2 laps of 28,5 km = 57 km AQUABIKE: 2 laps of 28,5 km = 57 km HALF: 3 laps of 28,5 km = 85,5 km

#### **IMPORTANT ASPECTS AQUABIKE**

Participants of the Aquabike modality will start together with the participants of the Short modality. Athletes finish the competition when they pass the timing box located at the box entrance (end of the cycling segment). The time recorded at that moment will be the finish time. Once the participant arrives at the transition area, and taking into account that the race is over, he/she must leave his/her material in its place in the boxes and go to the finish area to cross the finish line (without the bicycle).







# **RUNNING CIRCUIT**

#### ASPECTS TO TAKE INTO ACCOUNT

- Approximately every 2 km you will find a refreshment post with water, isotonic drinks and gels.
- It is forbidden to throw waste outside the areas marked out for refreshment posts. Any participant who does so will be directly disqualified.
- The route runs along the Ebro River bike path and is always in both directions.

#### **SPRINT & OLYMPIC**



#### **SHORT & HALF**



**SPRINT:** 1 lap of 5 km **OLYMPIC:** 2 laps of 5 km = 10 km **SHORT:** 1 lap of 10 km **HALF:** 2 laps of 10 km = 20 km





# FINISHER

SALUD Y NUTRICIÓN DEPORTIVA

ER

TTE

THEHER

SUPLEMENTACIÓN NUTRICIONAL OFICIAL www.finisher.es



### EQUIPO UCI PROTEAM

ILISHER





# CHECK OUT

#### WHAT IS IT?

It is the collection of the competition material that each participant has to do at the end of the race at the Box - Transition Area. Organization personnel will be located at the exit door of the Box - Transition Area to carry out the control.

**VERY IMPORTANT**: until the last cyclist participating in a modality has finished the cycling section, the CHECK OUT of the participants of that modality - distance cannot be carried out. Do not disturb and respect the course of the race to the rest of the participants of other modalities who are still competing.

#### MATERIAL FOR THE CHECK OUT

- Bike with the numbered sticker on the seat post.
- Bike helmet with the numbered stickers on it.
- Race bib number. In case you lose it, you will need your ID card and/or passport to identify yourself.

#### TIMETABLE

| SATURDAY      |               |               | SUNDAY        |               |  |
|---------------|---------------|---------------|---------------|---------------|--|
| HALF          | SHORT         | AQUABIKE      | OLYMPIC       | SPRINT        |  |
| 12:30 - 14:30 | 12:30 - 14:30 | 12:30 - 14:30 | 11:30 – 13:30 | 11:30 – 13:30 |  |

IMPORTANT! Outside these hours the material will be removed from the Box - Transition Area.







# **CUT-OFF TIMES**

The cut-off times for each of the modalities and segments of the race are as shown below.

|          | SWIMMING | CYCLING | RUNNING         | TOTAL  |
|----------|----------|---------|-----------------|--------|
| SPRINT   | 25'      | 1h 05'  | 45'             | 2h 15' |
| OLYMPIC  | 40'      | 1h 50'  | 1h 10'          | 3h 40' |
| SHORT    | 30'      | 3h      | 1h 30'          | 5 h    |
| AQUABIKE | 30'      | 3h      | -               | 3h 30' |
| HALF     | 50'      | 3h 25'  | 2h 1 <i>5</i> ' | 6h 30' |

All participants who do not achieve these cut-off times will be disqualified and will have to abandon the race. If they wish to continue, they will do so at their own risk and without the support of the security and control staff of the race.

In the case that a participant wishes to withdraw from the competition, and whenever possible, he/she must immediately inform the organization of his/her withdrawal.







# **RELAY TEAMS**

Relay teams can be composed of 2 or 3 people, and may be male, female or mixed.

Each component will complete one segment, or in the case of being 2 components, one of them will complete 2 segments, whether or not consecutive, and the other one will perform the remaining segment.

Each team will have a bib with the same number, one for the cyclist and one for the runner, and the swimmer will have a swimming cap. The cyclist shall wear the bib on the back and the runner on the front.

All team members must enter the box area together to do the CHECK IN.

Each team will have a delimited space in the boxes where they can only leave the material that will be used during the race.

The relay team is only allowed to enter the box when the previous team member has started the segment after the start of the race.

The relay is executed in the place where the bike is placed in the boxes.

To execute the relay, the chip must be released to the next reliever. The chip must be placed on the ankle of the team member in competition.

All team members may accompany the relay runner in the last 80m of the race to cross the finish line together.

Once the race is over, all team members will have access to the cloakroom and final provisioning.

There will be a classification for mixed relay teams, male teams and female teams. There will be a trophy for the first classified team in each category.







# **PARTICIPANT SERVICES**

#### When you collect your race bibs, you will receive:

- Official TriTour T-shirt
- Participant's bag with local products and collaborators
- Free entrance to the Delta Sports Complex on Friday, Saturday and Sunday. To access there, you only need to show your registration form

#### When crossing the finish line:

- Finisher medal
- Provisioning bag with drinks and other products
- For the participants of the Short, Aquabike and Half distances, Delta rice tasting at the final refreshment point thanks to Arròs Montsià
- · You will be able to download your diploma digitally
- Changing rooms and showers service after the race at the Complex Esportiu del Delta

#### You will get a recovery service provided by AS FISIO & BEMER

#### You will have at your disposal a mechanical service to help and assist you in case you need it

#### Live tracking of the race:

- · Check your times and follow your friends in live with the App Wefeel Crono!
- With the Wefeel Crono App you will be able to access exclusive contents of the triathlon::
  - Real time results
  - Updated race information
  - Live tracking of the runners
- Ideal for your friends and family, who can follow you in real time and receive notifications every time you pass a new checkpoint.
- You can also tweet your experience in the race directly from the app and upload photos in the collaborative gallery of the event.











# HEALTH RECOMMENDATIONS

#### Gradually reduce your training

After so much training it is normal to feel tired. Training should be increased gradually so that you don't suffer prolonged exhaustion and as you get closer to the event remember to reduce it so that your body can recover.

#### Don't overdo it with the breakfast and do not experiment

The most important thing to make sure that you don't feel bad, that you have the strength you need to face the race and that you know what Works for you, is the rule of not experimenting

#### Do not try new material

No new shoes, no new clothes, no last minute ideas. Just do what you've been doing for the last few weeks and everything will go smoothly.

#### Set yourself an approximate and realistic objective

Even if it is your debut in the triathlon, it is advisable to start with an idea of the goal time that you want to achieve from the beginning because it will help you to stay focused and forget about fatigue and tiredness, but without obsessions.

#### Do not be discouraged if at some point you have to slow down the pace

Each segment is different and your level may not be the same in each of them. That is why, if you have to slow down at some point in the race, do not worry, because you will pick it up again at another point.

#### It is your race, not someone else's, that's the most important thing

No one but you know how you feel during the race, the idea you had from the beginning, the goal you set yourself, etc. You have to do your own race. If you have to keep a specific pace, stick to it even if there are other participants who overtake you during the race. You have to stay strong and stick to your own pace.

#### **Nutrition**

First of all, it is important to have enough fluids and carbohydrates to be able to take part in the race without any deficiency. On the other hand, proper nutrition and hydration are essential during the race.

It is very important that throughout the race you hydrate yourself. Once at the finish line you will have a complete liquid and solid refreshment to recover your energy.

Remember that if you use your own supplements during the race it is ideal to take them followed by liquid. Of course, it is very advisable, almost essential, to have tried these protocols and specific products in previous training sessions, in case our body does not adapt or assimilate them.

We eee